

Air Cap and Fluid Nozzle Selection Guide

Finishing Brands.

DEVILBISS Ransburg BGK **BITIKS**

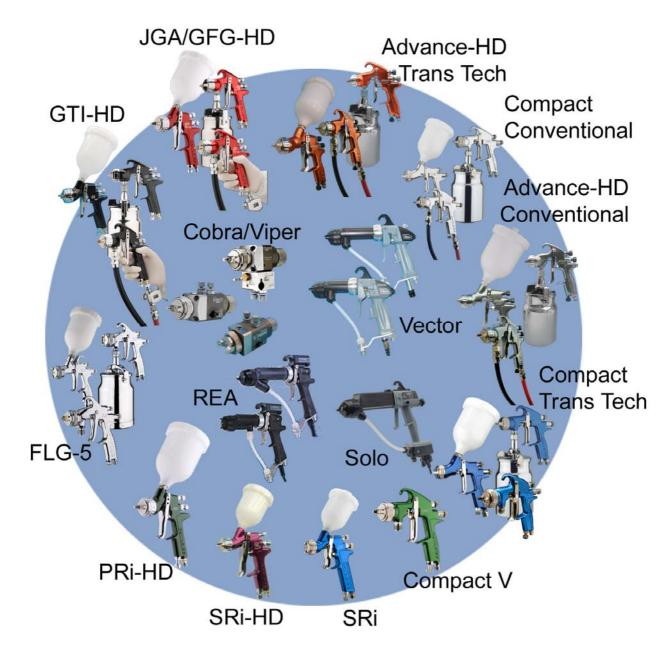
A. Introduction

Selecting the correct Air Cap and Fluid Nozzle combination for your spray gun application can be a confusing and uncertain time. Some of the DeVilbiss spray guns available have a vast range of options available. This guide is intended to show that this process is logical and far easier than you might think. There a few simple rules to follow when choosing which set-up to use, the most important of which is...

'An Air Cap use is not limited to its original design application'

In other words, just because a certain Air Cap and Fluid Nozzle combination was designed for use, for example, with Waterbased coating materials in the Plastics market it does not mean to say that you might find it will work very well with your Solventbased wood application. The uses for a particular Air Cap and Fluid Nozzle combination are only limited by its users imagination.

The Air Caps covered in this book are for the following spray guns...



B. How an Air **Cap Works**

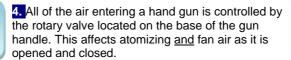
1. Air trapped between the outside edge of the Fluid Nozzle and the inside of the Air Cap retaining ring feeds air to the two holes on the back of the Air Cap that take

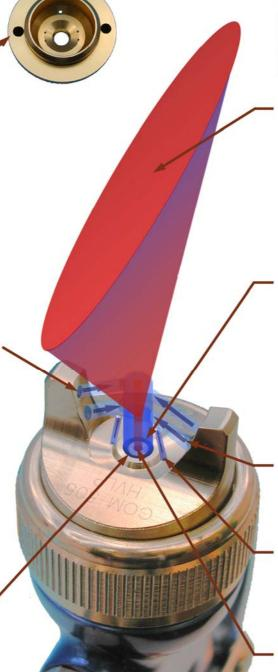


2. The amount of air going to the horn holes is controlled by the control valve on the top back of the gun.



3. Air from the ring of holes in the Fluid Nozzle feeds air to the Air Cap centre annulus





and Air Cap face holes.



10. The Fluid needle movement is controlled by the control knob on the back of the gun. This is the secondary fluid control method on a

Suction or Gravity gun and the tertiary method on a Pressure fed gun.



5. The spray pattern size and shape is a result of the influence of all of the air jets from the Air Cap and the quantity and speed of the fluid jet from the Fluid Nozzle. If the flow from any of these jets is uneven or distorted by dirt or damage to the holes then a bad pattern shape will be the result.

6. Air is forced out of the central annular air ring and is projected forward in a cylinder around the fluid jet (coming out of the Fluid Nozzle hole). The speed of the air shears and atomises the liquid into droplets which creates a cylindrical cloud moving towards the target.

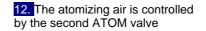
7. The air jets exiting the 'Horn' holes squeeze the cylindrical cloud of droplets to form a spray 'fan' or 'pattern'. The more squeezing air, the longer the spray fan becomes.

8. Additional air from the 'face' holes in the Air Cap aid the stability of the spray pattern and help to keep the front of the Air Cap clean.

9. The size of the hole in the centre of the Fluid Nozzle directly controls the amount of fluid exiting a Suction or Gravity feed gun. On a Pressure feed spray gun the fluid Pressure is the primary control of fluid flow so the Fluid Nozzle hole becomes a secondary control.



11. On the Cobra and Viper automatic spray guns the horn air is controlled by the FAN valve located on the top of the gun body.



13. The fluid needle control knob is located at the rear of the gun body. However, like a Pressure fed hand gun the main fluid control should be carried out by the fluid Pressure and the Fluid Nozzle diameter.







3. What is the difference?

Conventional, HVLP and Trans-Tech are all members of the Air Atomisation family, but each has slightly different operating parameters. Here is a very quick explanation of the differences.

Conventional Air Atomising

The most established method of air atomizing, used on spray guns for decades. It uses high velocity air jets to produce a very high atomization power. However this speed results in a low efficiency due to the considerable 'bounce-back' and 'spray-fog' caused. Air Pressure inside the Air Cap during use is typically 2 to 4 bar (30 to 60 psi) with an air volume consumption of 170 to 700 l/min (6 to 25 cfm).

High Volume Low Pressure (HVLP)

Although not a new, this method first became important in the early 1990's when Environmental Legislation started to be introduced. It uses larger air volumes (300 to 840 l/min or 11 to 30 cfm) at low Pressure to atomise the coating. It has a much higher Transfer Efficiency than Conventional Air Atomizing due to the lower Pressure air. However the droplet sizes produced tend to be slightly larger, sometimes resulting in a lower quality finish. Officially HVLP is limited by Government Environmental legislation to a maximum of 0.7 bar (10 psi) atomising Pressure.

Trans-Tech (Compliant)

This equipment type was first seen in the mid 1990's and is a mixture of Conventional and HVLP atomization methods. Trans-Tech makes more energy available for the atomization process but gives a higher Transfer Efficiency of coating material than the Conventional Air Atomizing method. Like HVLP, this 'complies' with Government legislation by being able to transfer at least 65% of the sprayed material to the sprayed component (BSEN 13966 'Determination of Transfer Efficiency of atomising and spraying equipment for liquid coating materials). Air Cap Pressure is typically in the region of 1.3 to 3 bar (20 to 45 psi) while using 250 to 560 l/min (9 to 20 cfm) to carry out its work. HVLP has been replaced by Trans-Tech (Compliant) Atomisation in most applications due to its better performance.

D. Air Cap and Fluid Nozzle Selection

You must answer the following 7 questions during your selection process. There is no beginning or end question as which one is the most important will vary from process to process. However all 7 questions must be answered before you can proceed successfully.

QUESTION 1. WHAT SPRAY GUN IS TO BE USED? Is your process hand or automatic? Do you spray the same coating all day or rapidly change types and colour? Are your components simple or complex in shape?

Depending upon the process some guns are better suited than others. If you have an existing gun you wish to use it may limit the effectiveness of the process that you wish to carry out. Maybe you may be better leaving this question until you have selected the best Air Cap and tip combination for your work and then purchasing the best gun type to carry out the work.

QUESTION 2. HOW MUCH FLUID IS NEEDED?

Air Caps are designed to handle a certain fluid flow range. What is the flow in ml/min you want it to atomise?

In the same way the size of hole in the Fluid Nozzle should be matched to the

gun type and its fluid flow

Fluid flow can be measured using a suitable volume measuring container or by weight.
Suction feed guns have the lowest fluid delivery,
Gravity guns can achieve slightly higher.
Pressure fed guns can achieve the highest fluid flows. The larger the hole in the Fluid Nozzle, the larger the fluid flow. See Table 1 on page 6 for a guide to which tip you need.

QUESTION 3. WHAT SIZE SPRAY FAN IS NEEDED?

The Air Cap is designed to produce a design maximum size spray fan, but only if you provide it with sufficient fluid flow.

Pattern size required will depend upon the type of work being undertaken. Large components normally require large spray fans so that the sprayer can move around them quickly. Conversely small work will require a small spray fan. It is not possible to produce a large fan with a small fluid flow.

QUESTION 4. WHAT SHAPE SPRAY FAN?

Is there a special reason that you need a particular shape of spray fan?

Most Industrial coating applications do not require a particular shape spray pattern. Other coating types, particularly low viscosity or special effects may be applied more easily and with less difficulty using long elliptical spray patterns.

QUESTION 5.
WHAT IS THE
VISCOSITY &
SOLIDS
CONTENT?

As the viscosity and Solids Content of a fluid increases, so does the energy needed to atomise it.

This energy is provided by the compressed air exiting the Air Cap. Therefore higher viscosity and Solids Content coatings normally need higher consumption Air Caps to spray them

QUESTION 6. HOW MUCH COMPRESSED AIR IS AVAILABLE?

Its no good choosing an Air Cap if it can't be used on your compressed air system

Check the air consumption figures of the Air Cap against the output of your compressor. Don't forget that air fed masks and other equipment will also demand air from your supply.

QUESTION 7. CONVENTIONAL, HVLP OR TRANS-TECH?

Efficiency, Atomisation power or Environmental Legislation – all of these issues will influence the final decision of the Air Cap type chosen

Table 1. Theoretical Fluid Nozzle diameter recommendations

Application Size	Typical Applications	Fluid Flow ml/min	Suction Gun Hole dia mm	Gravity Gun Hole dia mm	Pressure Gun Hole dia mm
Small	Adhesive	10 to 100	0.85 to 1.2	0.7 to 1.0	0.5 to 0.7
	Mobile Telephones	50 to 150	1.0 to 1.4	0.85 to 1.2	0.7 to 1.0
	Cosmetics Containers	100 to 200	1.2 to 1.6	1.0 to 1.4	0.85 to 1.2
	General Industrial Finishing	150 to 250	1.4 to 1.8	1.2 to 1.6	1.0 to 1.4
	Wooden Furniture	200 to 300	1.6 to 2.0	1.4 to 1.8	1.2 to 1.4
	Aerospace, Tableware Ceramic	250 to 350	1.8 to 2.2	1.6 to 2.0	1.2 to 1.6
	Rolling Stock,	300 to 400	Not possible	1.8 to 2.2	1.4 to 1.6
	Leather Finishing	350 to 500	Not possible	Not possible	1.4 to 1.6
7 >	Protective Wax	400 to 600	Not possible	Not possible	1.4 to 1.8
	Lubrication Oil	600 to 800	Not possible	Not possible	1.6 to 1.8
Very Large	Sanitaryware Ceramic	700 to 1000	Not possible	Not possible	1.8 to 2.0

The above chart is based solely upon the theoretical Fluid Nozzle diameter needed for an average coating fluid type 15 to 25 seconds Din 4 viscosity. In the real world the selection must also take into account the viscosity of the material. As the viscosity of the coating increases the Fluid Nozzle required will generally increase as well. Likewise, as the viscosity decreases, the Fluid Nozzle diameter needed for a given fluid flow will decrease as well. Not all Fluid Nozzle hole sizes will be available for all gun types.

Table 2. Pattern Shape

Туре	Long Ellipse	Short Ellipse	Straight Side/Round End	Straight Side/Taper End	Round
Good For	Non- perpendicular spraying. Metallic content & special effect. Low Viscosity. Low coating thickness Multiple overlapping Auto guns.	Solid Colour Primers	Perpendicular spraying Solid Colours & some metallic. Soft Touch coatings & some Waterbase. Sprayed area sharp cut-off.	Large Spray fan Non- perpendicular spraying. Metallic content	Precise application
Bad For	Soft Touch coatings & some Waterbase. Sprayed area sharp cut-off.	Metallic & special effect. Large surfaces. Low Viscosity. Low film weight.	Angled Surface Spraying	Sprayed area sharp cut-off.	Large area spraying

Remember: FAN and ATOM air Pressures, fluid flow and fluid viscosity can alter the spray fan shape from its original design specification.

E. How to use these Data sheets

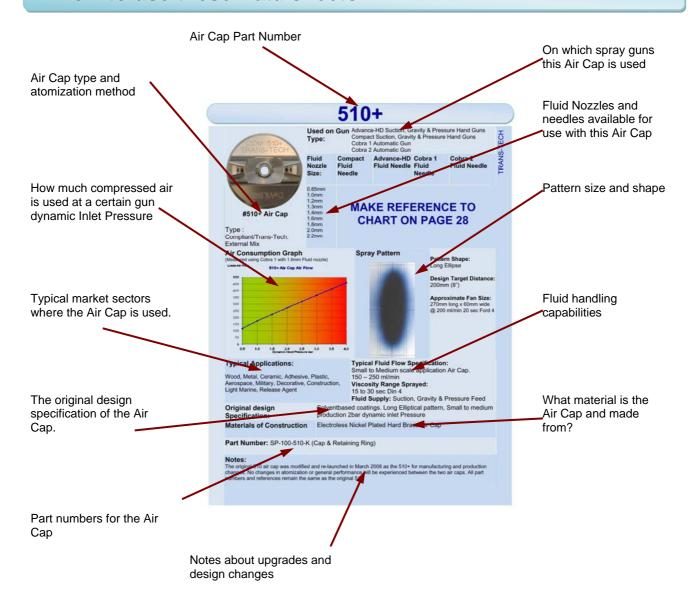


Table 3A. Air Caps included in this Guide Pt A

Air Cap #	FLG5	Ransburg REA	Ransburg Vector	Ransburg Solo	SRI	Compact	Advance	JGA-HD	GFG-HD	Scorpion	Viper	GTI-HD	SRI-HD	PRI-HD	Cobra 1	Cobra 2	Conventional	HVLP	Trans-Tech	Fluid Feed method	Pattern Size mm @ 200mm Target	Max Fluid ml/min	Page #
5																				SGP	280	250	10
65R																				P	300	600	11
65V																				P	300	600	12
98V																				P	320	600	13
200																				G	50 ¹	150	14
205																				G	150 ²	150	15
210																				G	150 ²	150	16
430																				SGP	200	300	17
443																				SGP	300	300	18
462																				Р	450 ⁵	3000	19
470																				Р	250 ³	2000	20
477																				Р	430	800	21
497																				Р	350 ³	800	22
500R																				SGP	15 ²	150	23
505																				SGP	270	250	24
510																				SGP	270	250	25
513																				Р	230	800	26
515																				Р	320	800	27
520																				SGP	280	250	28
522																				Р	230	800	29
523																				Р	310	400	27
590																				Р	150 ⁴	150	28
590HV																				Р	150 ²	150	29
591																				Р	200 ⁴	150	30

Notes: ¹ at 10" (20 cm) target distance, ² at 6" (15 cm) target distance, ³ at 12" (30 cm) target distance, ⁴ at 4" (10 cm) target distance ⁵ at 18" (45 cm) target distance

Table 3B. Air Caps included in this Guide Pt B

Air Cap #	FLG5	Ransburg REA	Ransburg Vector	Ransburg Solo	SRI	Compact	Advance	JGA-HD	GFG-HD	Scorpion	Viper	СТІ-НД	SRI-HD	PRI-HD	Cobra 1	Cobra 2	Conventional	HVLP	Trans-Tech	Fluid Feed method	Pattern Size mm @ 200mm Target	Max Fluid ml/min	Page #
622																				Р	265	300	32
C1																				SGP	270	250	33
C2																				SGP	250	350	34
C3																				Р	360	600	35
E22																				Р	410 ³	300	36
E31																				Р	400 ³	300	37
E63																				Р	360 ³	900	38
E70																				Р	600 ³	1800	39
H1																				SGP	315	200	40
HS1																				G	210	190	41
P1																				G	270	350	42
RS1																				G	30 ⁴	100	43
T1																				SGP	300	200	44
T2																				SGP	290	200	45
T1 T2 T3																				Р	300	300	46
T4																				Р	380 ¹	400	47
TS1																				G	205	200	48

¹ at 10" (20cm) target Distance, ² at 6" (15cm) target distance, ³ at 12" (30cm) target distance, ⁴ at 4" (10cm) target Distance



#5 Air Cap:

Type:

Trans-Tech Compliant External Mix

Used	on
Gun 1	Type:

FLG-5 Suction, Pressure and Gravity Feed Spray Guns

Used over Fluid Nozzles:	Hole Size:	Gravity Fluid Needle	Suction Fluid Needle	Pressure Fluid Needle
SGK-0012-14	1.4mm	SGK-0414	Not Available	SGK-0402-14
SGK-0014-18	1.8mm	SGK-0418	SGK-0430-18	Not Available
SGK-0012-20	2.0mm	SGK-0420	Not Available	Not Available

Air Consumption Graph

(measured using FLG-G gun with 1.6mm fluid nozzle)



Spray Pattern



Pattern Shape: Short Ellipse

Design Target Distance: 200mm (8")

Approximate Fan Size: 280mm long x 70mm wide @ 170 ml/min using 25 sec Din4 @ 200mm (8") Target Distance

Typical Applications:

Wood, General Industrial, Lubricants, Adhesive, Decorative, Release Agent

Typical Fluid Flow Specification:

Small to Medium scale application Air Cap. 50-250 ml/min

Viscosity Range Sprayed:

15 to 30 sec Din 4

Material Supply:

Suction, Gravity & Pressure Feed

Original design specification:

General Purpose Application Air Cap

Materials of Construction Electroless Nickel Plated Hard Brass Air Cap

Part Numbers: FLG-0001-5 Air Cap (only)

Notes:

FLG-5 Guns fitted with #5 Air Cap require different internal Air Baffle to guns fitted with #622 Air Cap

65R



#65R Air Cap:

Type:Conventional
External Mix

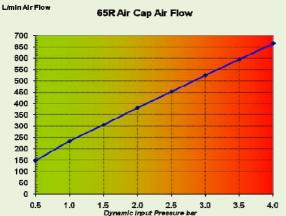
Used on Gun Type:

Ransburg REA Electrostatic Hand Guns

Used over Fluid Nozzles:	Hole Size:	Nozzle Material	Fluid Needle Electrode End	Electrode Material
4907-44	1.4mm	Acetal	70430-00	Acetal
4907-45	1.8mm	Acetal	70430-00	Acetal
4907-46	1.0mm	Acetal	70430-00	Acetal
4907-47	0.7mm	Acetal	70430-00	Acetal
4907-48	1.2mm	Acetal	70430-00	Acetal

Air Consumption Graph

(measured using REA90 gun with 1.8mm Fluid Nozzle)



Typical Applications:

Wood, General Industrial, Metal, Lubricants, NDT Crack Detection, Plastic, Aerospace, Military, Decorative, Construction, Light Marine, Release Agent

Spray Pattern



Pattern Shape: Long Ellipse

Design Target Distance: 305mm (12")

Approximate Fan Size:

300mm long x 70mm wide @ 280 ml/min using 25 sec Din 4 @ 200mm (8") Target Distance

400mm long x 100 wide @ 280 ml/min using 25 sec Din 4 @ 305mm (12") Target Distance

Typical Fluid Flow Specification:

Medium to Large scale application Air Cap. 200-600 ml/min

Viscosity Range Sprayed:

12 to 40 Din 4

Fluid Supply: Pressure Feed

Original design specification:

General purpose medium to high production applications

3.0-4.0 Bar Dynamic Air Inlet Pressure

Materials of Construction Machined Acetal

Part Number: 4904-65R Air Cap (only).

65V

Used on Gun Type:

Ransburg Vector and Solo Electrostatic Hand Guns



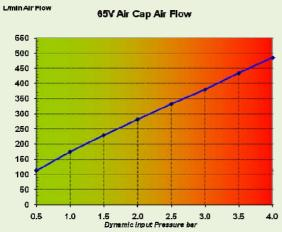
#65V Air Cap:

Type:Conventional External Mix

Used over Fluid Nozzles:	Hole Size:	Nozzle Material	Fluid Needle Electrode End	Electrode Material
79377-44	1.4mm	Standard Wear Acetal	70430-01	Acetal
79377-144	1.4mm	Extended Wear PEEK	70430-01	Acetal
79377-45	1.8mm	Standard Wear Acetal	70430-01	Acetal
79377-145	1.8mm	Extended Wear PEEK	70430-01	Acetal
79377-46	1.0mm	Standard Wear Acetal	70430-01	Acetal
79377-146	1.0mm	Extended Wear PEEK	70430-01	Acetal
79377-47	0.7mm	Standard Wear Acetal	70430-01	Acetal
79377-147	0.7mm	Extended Wear PEEK	70430-01	Acetal
79377-48	1.2mm	Standard Wear Acetal	70430-01	Acetal

Air Consumption Graph

(measured using R90 gun with 1.4mm Fluid Nozzle)



Typical Applications:

Wood, General Industrial, Metal, Lubricants, NDT Crack Detection, Plastic, Aerospace, Military, Decorative, Construction, Light Marine, Release Agent

Spray Pattern



Pattern Shape:

Straight Side/Round End

Design Target Distance: 305mm (12")

Approximate Fan Size:

300mm long x 60mm wide @ 300 ml/min using 25 sec Din4 @ 200mm (8") Target Distance

Typical Fluid Flow Specification:

Medium to Large scale application Air Cap. 200-600 ml/min

Viscosity Range Sprayed:

15 to 40 Din4

Fluid Supply: Pressure Feed

Original design specification:

General purpose medium to high production applications

3 to 4 Bar Dynamic air input pressure

Materials of Construction Molded & Machined Acetal

Part Number: 79374-65 (Air Cap only).

Electrode

Material

Acetal

98V

Hole

Size:

1.2mm



Used on Gun Type:

Used over

Fluid

79377-48

Ransburg Vector and Solo Electrostatic Hand Guns

Fluid

Needle

Nozzles:			Electrode End	
79377-44	1.4mm	Standard Wear	70430-01	Acetal
79377-144	1.4mm	Extended Wear	70430-01	Acetal
79377-45	1.8mm	Standard Wear	70430-01	Acetal
79377-145	1.8mm	Extended Wear	70430-01	Acetal
79377-46	1.0mm	Standard Wear	70430-01	Acetal
79377-146	1.0mm	Extended Wear	70430-01	Acetal
79377-47	0.7mm	Standard Wear	70430-01	Acetal
79377-147	0.7mm	Extended Wear	70430-01	Acetal

Standard Wear

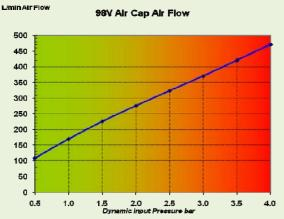
Nozzle Material

#98V Air Cap:

Type: Conventional External Mix

Air Consumption Graph

(measured using Vector R90 gun with 1.4mm fluid nozzle)



Spray Pattern



Pattern Shape:

70430-01

Straight Side/Round End

Design Target Distance: 305mm (12")

Approximate Fan Size:

320mm long x 70mm wide @ 300 ml/min using 25 sec Din4 @ 200mm (8") Target Distance

Typical Applications:

Wood, General Industrial, Metal, Lubricants, NDT Crack Detection, Plastic, Aerospace, Military, Decorative, Construction, Light Marine, Release Agent

Typical Fluid Flow Specification:

Medium to Large scale application Air Cap. 200-600 ml/min

Viscosity Range Sprayed:

20 to 40 Din4

Material Supply: Pressure Feed

Original design specification:

General purpose medium to high production applications

3.25 to 4 bar dynamic air input pressure

Materials of Construction

Molded & machined Acetal

Part Number: 79374-98 (Air Cap only).




SRI Gravity Hand Gun Used on **Gun Type:**

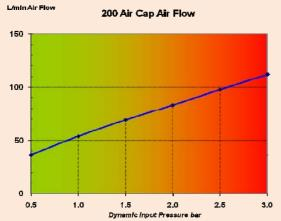
6		100	
	500	US	

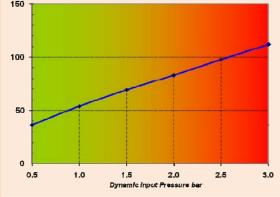
Air Cap Type:
High Volume Low Pressure
(HVLP)
External Mix

Used over Fluid Nozzles:	Hole Size:	SRI Fluid Needle
SRI-2-07-K	0.7mm	SRI-37-K
SRI-2-08-K	0.8mm	SRI-37-K
SRI-2-10-K	1.0mm	SRI-3-K
SRI-2-12-K	1.2mm	SRI-3-K

Air Consumption Graph







Typical Applications:

Wood, Metal, Adhesive, Plastic, Aerospace, Decorative, Release Agent

Spray Pattern



Pattern Shape: Round

Design Target Distance: 150mm (6")

Approximate Fan Size: 5mm dia @ 25mm target distance 5ml/min up to 50mm dia @ 250mm target distance 40ml/min 18 sec Din 4

Typical Fluid Flow Specification:

Small scale application Air Cap.

0 - 150 ml/min

Viscosity Range Sprayed:

15 to 30 sec Din4

Material Supply: Gravity Feed

Solventbased & Waterbased coatings, Small repair, Wooden Originally designed for:

furniture, adhesive

Materials of Construction Electroless Nickel Plated Hard Brass Air Cap

Part Number: SRI-407-200 (Air Cap & Retaining ring)

205



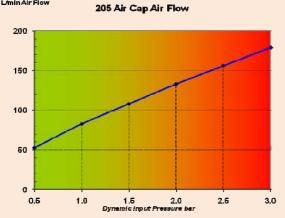
Air Cap Type: High Volume Low Pressure (HVLP) External Mix

Used on	SRI Gravity Hand Gun
Gun Type:	

Used over Fluid Nozzles:	Hole Size:	SRI Fluid Needle
SRI-2-07-K	0.7mm	SRI-37-K
SRI-2-08-K	0.8mm	SRI-37-K
SRI-2-10-K	1.0mm	SRI-3-K
SRI-2-12-K	1.2mm	SRI-3-K

Air Consumption Graph


(Measured using Sri with 0.7mm Fluid Nozzle)



Typical Applications:

Wood, Metal, Adhesive, Plastic, Aerospace, Decorative, Light Marine, Release Agent

Spray Pattern



Pattern Shape: Long Ellipse

Design Target Distance: 150mm (6")

Approximate Fan Size: 150mm long x 30mm wide @ 100 ml/min 20 sec Din 4

Typical Fluid Flow Specification:

Small scale application Air Cap.

0 - 150 ml/min

Viscosity Range Sprayed:

15 to 30 sec Din4

Material Supply: Gravity Feed

Originally designed for: Waterbased coatings, Small repair, Wooden furniture, adhesive

Materials of Construction Electroless Nickel Plated Hard Brass Air Cap

Part Number: SRI-407-210 (Air Cap & Retaining ring)



Used on Gun Type:

SRI Gravity Hand Gun

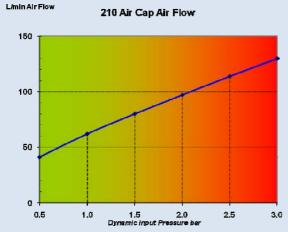
Used over Fluid Nozzles:	Hole Size:	SRI Fluid Needle
SRI-2-07-K	0.7mm	SRI-37-K
SRI-2-08-K	0.8mm	SRI-37-K
SRI-2-10-K	1.0mm	SRI-3-K
SRI-2-12-K	1.2mm	SRI-3-K

#210 Air Cap:

Type: Trans-Tech External Mix

Air Consumption Graph

(Measured using Sri with 0.7mm Fluid nozzle)



Spray Pattern



Pattern Shape:

Long Ellipse

Design Target Distance: 150mm (6")

Approximate Fan Size: 150mm long x 30mm wide @ 100 ml/min 20 sec Din 4

Typical Applications:

Wood, Metal, Adhesive, Plastic, Aerospace, Decorative, Light Marine, Release Agent

Typical Fluid Flow Specification:

Small scale application Air Cap.

0 – 150 ml/min

Viscosity Range Sprayed:

15 to 30 sec Din4

Material Supply: Gravity Feed

Originally designed for: Solventbased materials, Small repair, Wooden furniture,

adhesive

Materials of Construction Electroless Nickel Plated Hard Brass Air Cap

Part Number: SRI-407-210 (Air Cap & Retaining ring)



#430 Air Cap

Type: Advanced Conventional. **External Mix**

Used on **Gun Type:**

0.85mm 1.0mm 1.2mm

1.3mm 1.4mm

1.6mm

1.8mm

2.0mm

2.2mm

Compact Suction, Gravity & Pressure Hand Guns Cobra 1 Automatic Gun

Cobra 2 Automatic Gun

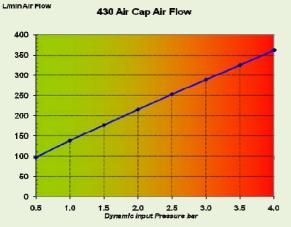
Fluid Nozzle Compact Advance-Fluid **HD Fluid** Size: Needle Needle

Cobra 1 Cobra 2 Fluid Needle Fluid Needle

MAKE REFERENCE TO CHART ON PAGE 34

Air Consumption Graph

(Measured using Cobra 1 Gun and 1.6mm fluid nozzle)



Typical Applications:

Wood, Metal, Adhesive, Aerospace, Military, Decorative, Construction, Light Marine, Release Agent

Spray Pattern



Pattern Shape: Short Ellipse

Design Target Distance: 200mm (8")

Approximate Fan Size: 200mm long x 80mm wide @ 280 ml/min 20 sec Din4

Typical Fluid Flow Specification:

Small to Medium scale application Air Cap. 150 - 300 ml/min

Viscosity Range Sprayed:

15 to 40 sec Din 4

Fluid Supply: Suction/Gravity/Pressure Feed

Original deign General purpose Solventbased coatings. 3bar dynamic inlet

Pressure. specification:

Materials of Construction Electroless Nickel Plated Hard Brass Air Cap

Part Number: SP-100-430-K (Cap & Retaining Ring)



#443 Air Cap

Type:

Advanced Conventional. **External Mix**

Used on **Gun Type:**

0.85mm 1.0mm 1.2mm

1.3mm 1.4mm

1.6mm

1.8mm

2.0mm

2.2mm

Compact Suction, Gravity & Pressure Hand Guns Cobra 1 Automatic Gun

Cobra 2 Automatic Gun

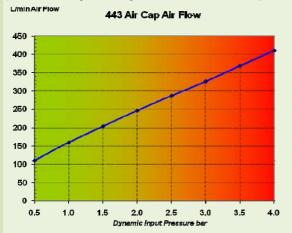
Fluid Nozzle Compact Advance-Fluid **HD Fluid** Size: Needle Needle

Cobra 1 Cobra 2 Fluid Needle Fluid Needle

MAKE REFERENCE TO CHART ON PAGE 34

Air Consumption Graph

(measured using Cobra 1 gun and 1.6mm fluid nozzle)



Spray Pattern

Pattern Shape: Long Ellipse

Design Target Distance: 200mm (8")

Approximate Fan Size: 300mm long x 60mm wide @ 240 ml/min 20 sec Din 4

Typical Applications:

Wood, Metal, Adhesive, Plastic, Aerospace, Military, 200 -300 ml/min Decorative, Construction, Light Marine, Release Agent

Typical Fluid Flow Specification:

Small to Medium scale application Air Cap.

Viscosity Range Sprayed:

15 to 35 sec Din4

Fluid Supply: Suction, Gravity & Pressure Feed

Original design specification:

Solventbased coatings, 3 bar (45 psi) dynamic inlet Pressure

Materials of Construction

Electroless Nickel Plated Hard Brass Air Cap

Part Number: SP-100-443-K (Air Cap & Retaining Ring)

462



Used on **Gun Type:** Compact Pressure Hand Gun Advance-HD Pressure Hand Gun

Fluid Nozzle Size:

Fluid Needle

Compact Advance-HD Cobra 1 Fluid Needle Fluid Needle Fluid

Cobra 2 Needle

2.2mm 2.8mm

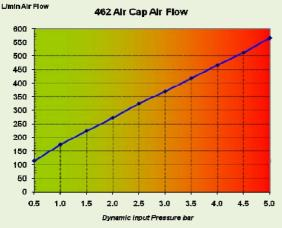
MAKE REFERENCE TO **CHART ON PAGE 34**

#462 Air Cap:

Type: Conventional **External Mix**

Air Consumption Graph

(measured using Advance-P gun with 2.8mm Fluid Nozzle)



Spray Pattern



Pattern Shape:

Elliptical

Design Target Distance: 450mm (18")

Approximate Fan Size: 450mm long x 170mm wide @ 2800 ml/min using 1.6 kg/Lt Ceramic Glaze @ 450mm (18") Target Distance

Typical Applications:

Ceramic, Vitreous Enamel, lubricants and release agents, mastics, wax, sound deadeners

Typical Fluid Flow Specification:

Medium to Large scale application Air Cap. 500-3000 ml/min

Viscosity Range Sprayed:

1.5 - 2.0 kg/Lt

Fluid Supply: Pressure Feed

Original design specification:

Ceramic & Vitreous Enamel, Sanitaryware

Materials of Construction Electroless Nickel Plated Hard Brass Air Cap

Part Number: SP-100-462-K (Cap & Retaining Ring)

470



#470 Air Cap:

Type: Conventional **External Mix**

Used on **Gun Type:**

2.2mm 2.8mm Compact Pressure Hand Gun

Fluid Nozzle Fluid Size: Needle

Compact Advance-HD Cobra 1

Fluid Needle Fluid Needle Fluid

Cobra 2 Needle

MAKE REFERENCE TO **CHART ON PAGE 34**

Air Consumption Graph

(measured using Compact gun with 2.8mm Fluid Nozzle)



Typical Applications:

Ceramic, Vitreous Enamel, lubricants and release agents, mastics, wax, sound deadeners

Spray Pattern



Pattern Shape:

Straight Side/Round End

Design Target Distance: 305mm (12")

Approximate Fan Size: 250mm long x 50mm wide @

2000 ml/min using 2.0 kg/Lt Ceramic Glaze @ 200mm (8") Target Distance

380mm long x 75mm wide @ 2000 ml/min using 2.0 kg/Lt Ceramic Glaze @ 305mm (12") Target Distance

Typical Fluid Flow Specification:

Medium to Large scale application Air Cap. 500-2000 ml/min

Viscosity Range Sprayed:

1.5 - 2.0 kg/Lt

Fluid Supply: Pressure Feed

Original design specification:

Ceramic & Vitreous Enamel, Sanitaryware

Materials of Construction

Electroless Nickel Plated Hard Brass Air Cap

Part Number: SP-100-470-K (Cap & Retaining Ring)



#477 Air Cap

Advanced Conventional. External Mix

Used on **Gun Type:**

0.85mm 1.0mm 1.2mm

1.3mm

1.4mm

1.6mm

1.8mm 2.0mm

2.2mm

Compact Pressure Hand Gun Advance-HD Pressure Hand Gun

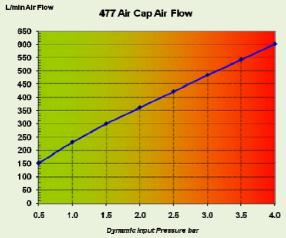
Cobra 1 Automatic Gun Cobra 2 Automatic Gun

Fluid	Compact	Advance-	Cobra 1	Cobra 2
Nozzle	Fluid Needle	HD Fluid	Fluid Needle	Fluid Needle
Size:		Needle		

MAKE REFERENCE TO **CHART ON PAGE 34**

Air Consumption Graph


(measured using Advance-HD P and 1.0mm Fluid Nozzle)



Typical Applications:

Ceramic, Vitreous Enamel, lubricants and release agents, Wood, Metal, Adhesive, Plastic, Aerospace, Military, Construction, Release Agent

Spray Pattern



Pattern Shape:

Straight Side/Round End

Design Target Distance: 200mm (8")

Approximate Fan Size: 430mm long x 75mm wide @ 320 ml/min 25 sec Din 4 @ 200mm (8") Target Distance

Typical Fluid Flow Specification:

Medium to Large production Air Cap. 200 - 800 ml/min

Viscosity Range Sprayed:

15 to 40 sec Din 4

Fluid Supply: Pressure Feed

Original design specification:

Solventbased coatings. 3bar dynamic inlet Pressure.

Materials of Construction Electroless Nickel Plated Hard Brass Air Cap

Part Number: SP-100-477-K (Cap & Retaining Ring)



#497 Air Cap

Advanced Conventional. External Mix

Used on **Gun Type:**

0.85mm 1.0mm 1.2mm

1.3mm

1.4mm

1.6mm

1.8mm

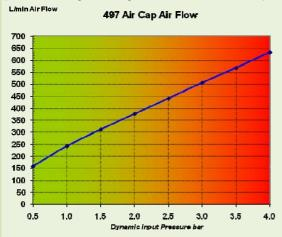
2.0mm 2.2mm Compact Pressure Hand Gun Cobra 1 Automatic Gun Cobra 2 Automatic Gun

Fluid	Compact	Advance-	Cobra 1	Cobra 2
Nozzle	Fluid Needle	HD Fluid	Fluid Needle	Fluid Needle
Size:		Needle		

MAKE REFERENCE TO CHART ON PAGE 34

Air Consumption Graph


(measured using Cobra 1 gun and 1.6mm Fluid Nozzle)



Typical Applications:

Wood, Metal, Adhesive, Plastic, Aerospace, Military, 200 – 800 ml/min Construction, Light Marine, Release Agent

Spray Pattern



Pattern Shape:

Straight Side/Tapered End

Design Target Distance: 305mm (12")

Approximate Fan Size: 230mm long x 45mm wide @ 350 ml/min 20 sec Din 4 @ 200mm (8") Target Distance

350mm long x 80mm wide @ 350 ml/min 20 sec Din 4 @ 305mm (12") Target Distance

Typical Fluid Flow Specification:

Medium to Large production Air Cap.

Viscosity Range Sprayed:

15 to 40 sec Din 4

Fluid Supply: Pressure Feed

Original design Solventbased coatings. 3bar dynamic inlet Pressure. specification:

Materials of Construction

Electroless Nickel Plated Hard Brass Air Cap

Part Number: SP-100-497-K (Cap & Retaining Ring)



#500 Air Cap

Fluid Nozzle Size:

> 1.0mm 1.2mm

> 1.3mm

1.4mm

1.6mm

1.8mm

2.0mm 2.2mm

Advance-Compact Fluid Needle HD Fluid Needle

Cobra 1 Automatic Gun

Cobra 2 Automatic Gun

Cobra 1 Cobra 2 Fluid Needle Fluid Needle

MAKE REFERENCE TO **CHART ON PAGE 34**

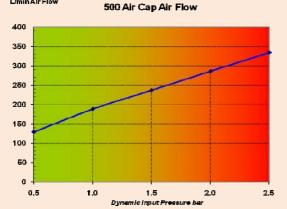
Compact Suction, Gravity & Pressure Hand Guns

Type:

High Volume Low Pressure. **External Mix**

Air Consumption Graph

(Measured using Compact-P with 1.6mm Fluid nozzle) L/min Air Flow



Typical Applications:

Wood, Ceramic, Adhesive

Spray Pattern



Pattern Shape: Round

Design Target Distance: 50mm (2") to 450mm (18")

Approximate Fan Size:

15mm diameter @ 150mm/6" target distance & 20 ml/min up to 70mm dia @ 450mm/18" target distance & 80ml/min (18 sec Din 4)

Typical Fluid Flow Specification:

Small to Medium scale application Air Cap.

50 - 150 ml/min

Viscosity Range Sprayed:

15 to 25 sec Din 4

Fluid Supply: Suction, Gravity & Pressure Feed Ceramic Tableware application. Small to medium production.

Original design 2bar dynamic inlet Pressure specification:

Materials of Construction Electroless Nickel Plated Hard Brass Air Cap

Part Number: SP-100-500R-K (Cap & Retaining Ring).



#505 Air Cap

Type: High Volume Low Pressure. External Mix

Used on Gun Type:

2.2mm

Compact Suction, Gravity & Pressure Hand Guns Cobra 1 Automatic Gun Cobra 2 Automatic Gun

Advance-

HD Fluid

Needle

Fluid Needle
MA CH

Cobra 1 Fluid Needle Cobra 2 Fluid Needle

MAKE REFERENCE TO CHART ON PAGE 34

Air Consumption Graph

(Measured using Cobra 1 with 1.6mm Fluid nozzle)



Spray Pattern



Pattern Shape: Long Ellipse

Design Target Distance: 200mm (8")

Approximate Fan Size: 270mm long x 60mm wide @ 200 ml/min 20 sec Din 4

Typical Applications:

Materials of Construction

Original design

specification:

Wood, Ceramic, Adhesive Plastic, Aerospace, Decorative, Release Agent

Typical Fluid Flow Specification:Small to Medium scale application Air Cap.

150 - 250 ml/min

Viscosity Range Sprayed:

15 to 25 sec Din 4

Fluid Supply: Suction, Gravity & Pressure Feed Solventbased & Waterbased coatings. Long Elliptical pattern, Small to medium production. 2bar dynamic inlet Pressure

Electroless Nickel Plated Hard Brass Air Cap

Part Number: SP-100-505-K (Cap & Retaining Ring)



#510+ Air Cap

Type: Compliant/Trans-Tech. **External Mix**

Used on Gun Advance-HD Suction, Gravity & Pressure Hand Guns Compact Suction, Gravity & Pressure Hand Guns Type:

Cobra 1 Automatic Gun Cobra 2 Automatic Gun

Fluid Compact **Nozzle** Fluid Size: Needle

0.85mm 1.0mm 1.2mm

1.3mm 1.4mm

1.6mm

1.8mm

2.0mm 2.2mm Advance-HD Cobra 1 Fluid Needle Fluid Needle

Cobra 2 Fluid Needle

MAKE REFERENCE TO **CHART ON PAGE 34**

Air Consumption Graph

(Measured using Cobra 1 with 1.6mm Fluid nozzle)



Spray Pattern



Pattern Shape: Long Ellipse

Design Target Distance: 200mm (8")

Approximate Fan Size: 270mm long x 60mm wide @ 200 ml/min 20 sec Din 4

Typical Applications:

Wood, Metal, Ceramic, Adhesive, Plastic, Aerospace, Military, Decorative, Construction, Light Marine, Release Agent

Typical Fluid Flow Specification:

Small to Medium scale application Air Cap.

Solventbased coatings. Long Elliptical pattern, Small to medium

150 - 250 ml/min

Viscosity Range Sprayed:

15 to 30 sec Din 4

Fluid Supply: Suction, Gravity & Pressure Feed

Original design production 2bar dynamic inlet Pressure Specification:

Materials of Construction Electroless Nickel Plated Hard Brass Air Cap

Part Number: SP-100-510-K (Cap & Retaining Ring)

Notes:

The original October 2003 510 air cap was modified and re-launched in April 2008 as the 510+ for manufacturing and production changes. No changes in atomization or general performance will be experienced between the two air caps. All part numbers and references remain the same as the original 510.



#513 Air Cap

Type:

Compliant/Trans-Tech. **External Mix**

Used on Gun Type: Compact Pressure Hand Gun Cobra 1 Automatic Gun Cobra 2 Automatic Gun

Fluid Nozzle Compact Advance-Size:

Fluid **HD Fluid** Needle Needle

Cobra 1

Cobra 2 Fluid Needle Fluid Needle

0.85mm 1.0mm

1.2mm

1.3mm

1.4mm

1.6mm 1.8mm

2.0mm

2.2mm

MAKE REFERENCE TO CHART ON PAGE 34

Air Consumption Graph


(Measured using Cobra 1 with 1.6mm Fluid nozzle)



Typical Applications:

Wood, Metal, Plastic, Leather, Release Agent

Spray Pattern



Pattern Shape:

Straight Side/Round End

Design Target Distance: 305mm (12")

Approximate Fan Size: 230mm long x 45mm wide @ 350 ml/min 20 sec Din 4 @ 200mm (8") Target Distance

350mm long x 80mm wide @ 350 ml/min 20 sec Din 4 @ 305mm (12") Target Distance

Typical Fluid Flow Specification:

Medium to Large production Air Cap.

200 - 800 ml/min

Viscosity Range Sprayed:

15 to 40 sec Din 4

Fluid Supply: Pressure Feed

Original design specification:

Materials of Construction

Waterbased coatings – Leather & Soft Touch. Medium to Large

Electroless Nickel Plated Brass Air Cap and Retaining Ring,

production Air Cap. 3bar dynamic inlet Pressure

Polyethylene air seal, Acetal anti-friction seal.

Part Number: SP-100-510-K (Cap & Retaining Ring/Seals).

515



Air Cap Type:

Compliant/Trans-Tech. **External Mix**

Used on **Gun Type:**

0.85mm 1.0mm 1.2mm

1.3mm 1.4mm

1.6mm

1.8mm

2.0mm 2.2mm Compact Pressure Hand Gun Cobra 1 Automatic Gun Cobra 2 Automatic Gun

Fluid Compact Nozzle Fluid Size: Needle

Advance-HD Cobra 1 Fluid Needle Fluid Needle Fluid Needle

Cobra 2

MAKE REFERENCE TO **CHART ON PAGE 34**

Air Consumption Graph

(Measured on Advance-HD P with 1.2mm Fluid Nozzle)



Typical Applications:

Wood, Metal, Ceramic, Plastic, Aerospace, Military, Construction, Light Marine, Release Agent

Spray Pattern



Pattern Shape: Long Ellipse

Design Target Distance: 200mm (8")

Approximate Fan Size: 320mm long x 90mm wide @ 250 ml/min 20 sec Din 4

Typical Fluid Flow Specification:

Medium scale application Air Cap. 200 - 400 ml/min

Viscosity Range Sprayed:

15 to 30 sec Din 4

Fluid Supply: Pressure Feed

Original design Solventbased coatings. Long Elliptical pattern. Medium production Air

Cap. 2bar dynamic inlet Pressure **Specification:**

Materials of Construction Electroless Nickel Plated Brass Air Cap and Retaining Ring,

Polyethylene air seal, Acetal anti-friction seal.

Part Number: SP-100-515-K (Cap & Retaining Ring).



#520 Air Cap

Type:
Compliant/Trans-Tech.
External Mix

Used on Gun Advance-HD Suction, Gravity & Pressure Hand Guns Compact Suction, Gravity & Pressure Hand Guns Cohra 1 Automatic Gun

Cobra 1 Automatic Gun Cobra 2 Automatic Gun

Fluid Compact Nozzle Fluid Size: Needle

0.85mm 1.0mm 1.2mm

1.3mm 1.4mm

1.6mm

1.8mm 2.0mm

2.2mm

Advance-HD Cobra 1
Fluid Needle Fluid
Needle

Cobra 2 Fluid Needle

MAKE REFERENCE TO CHART ON PAGE 34

Air Consumption Graph

(Measured using Advance-HD G with 1.4mm Fluid nozzle)



Spray Pattern



Pattern Shape: Long Ellipse

Design Target Distance: 200mm (8")

Approximate Fan Size: 280mm long x 70mm wide @ 200 ml/min 20 sec Din 4

Typical Applications:

Wood, Metal, Ceramic, Adhesive, Plastic, Aerospace, Military, Decorative, Construction, Light Marine, Release Agent

Typical Fluid Flow Specification:

Small to Medium scale application Air Cap. 150 – 250 ml/min

Viscosity Range Sprayed:

15 to 20 sec Din 4

Fluid Supply: Suction, Gravity & Pressure Feed

Original design Specification:

Solventbased coatings. Long Elliptical pattern, Small to medium production 2bar dynamic inlet Pressure, Lower viscosity coatings

Materials of Construction Electroless Nickel Plated Hard Brass Air Cap

Part Number: SP-100-520-K (Cap & Retaining Ring)

Notes:

A modification of the 510 air cap. A change of hole diameters increased the stability and shape of the fan shape when using lower viscosity coatings.



#522 Air Cap

Type: Compliant/Trans-Tech. **External Mix**

Used on **Gun Type:**

Fluid

Size:

0.85mm 1.0mm 1.2mm

1.3mm 1.4mm

1.6mm

1.8mm

2.0mm

2.2mm

Compact Pressure Hand Gun Cobra 1 Automatic Gun Cobra 2 Automatic Gun

Advance-Compact Fluid Needle HD Fluid Nozzle Needle

Cobra 1 Cobra 2 Fluid Needle Fluid Needle

MAKE REFERENCE TO **CHART ON PAGE 34**

Air Consumption Graph

(Measured using Cobra 1 with 1.6mm Fluid nozzle)



Typical Applications:

Wood, General Industrial, Metal, Plastic, Adhesive, Aerospace, Leather, Military, Construction, Light Marine, Release Agents.

Original design specification:

Materials of Construction

Solventbased coatings. Long Elliptical pattern. Medium to Large production Air Cap 3bar dynamic inlet Pressure

Electroless Nickel Plated Brass Air Cap and Retaining Ring,

Part Number: SP-100-522-K (Cap & Retaining Ring).

Notes:

Spray Pattern



Pattern Shape:

Straight Side/Tapered End

Design Target Distance: 305mm (12")

Approximate Fan Size: 230mm long x 45mm wide @ 350 ml/min 20 sec Din 4 @ 200mm (8") Target Distance

350mm long x 80mm wide @ 350 ml/min 20 sec Din 4 @ 305mm (12") Target Distance

Typical Fluid Flow Specification:

Medium to Large production Air Cap. 200 - 800 ml/min

Viscosity Range Sprayed: 15 to 40 sec Din 4

Fluid Supply: Pressure Feed

Polyethylene air seal, Acetal anti-friction seal.

Compact

Fluid Needle



Air Cap Type:

Compliant/Trans-Tech. External Mix

Used on Gun Type:

Compact Pressure Hand Gun Cobra 1 Automatic Gun Cobra 2 Automatic Gun

Nozzle Size:
0.85mm 1.0mm 1.2mm 1.3mm 1.4mm 1.6mm 1.8mm
2.0mm 2.2mm

Fluid

Advance-HD Cobra 1 Cobra 2 Fluid Needle Fluid Needle Fluid Needle


MAKE REFERENCE TO CHART ON PAGE 34

Air Consumption Graph

(Measured on Cobra 1 with 1.6mm Fluid Nozzle)



Spray Pattern



Pattern Shape: Long Ellipse

Design Target Distance: 200mm (8")

Approximate Fan Size: 310mm long x 80mm wide @ 250 ml/min 20 sec Din 4

Typical Applications:

Wood, Metal, Ceramic, Plastic, Aerospace, Military, Construction, Light Marine, Release Agent

Typical Fluid Flow Specification:

Medium scale application Air Cap.

200 - 400 ml/min

Viscosity Range Sprayed:

15 to 30 sec Din 4

Fluid Supply: Pressure Feed

Original design Solventbased coatings. Long Elliptical pattern. Medium production Air

Specification: Cap. 3bar dynamic inlet Pressure

Materials of Construction Electroless Nickel Plated Brass Air Cap and Retaining Ring,

Polyethylene air seal, Acetal anti-friction seal.

Part Number: SP-100-523-K (Cap & Retaining Ring).



#590 Air Cap:

Type: Trans-Tech **External Mix** Used on **Gun Type:** Compact Pressure Hand Gun Cobra 1 Automatic Gun Cobra 2 Automatic Gun

Fluid Nozzle Size:

1.0mm

0.7mm

0.5mm

Fluid Needle

Compact Advance-HD Cobra 1 Fluid Needle Fluid

Needle

Cobra 2 Fluid Needle

MAKE REFERENCE TO **CHART ON PAGE 34**

Air Consumption Graph

(Measured using Compact-G with 0.7mm Fluid nozzle)



Typical Applications:

Wood, Metal, Adhesive, Plastic, Aerospace

Spray Pattern



Pattern Shape:

Straight Side/Round End

Design Target Distance: 100mm (4")

Approximate Fan Size: 150mm long x 30mm wide @ 100 ml/min 20 sec Din 4

Typical Fluid Flow Specification:

Small scale application Air Cap.

0 - 150 ml/min

Viscosity Range Sprayed:

20 to 30 sec Din4

Material Supply: Pressure Feed

Original design specification:

Cosmetic containers. Straight side/round end pattern, automatic machines, 1.5bar dynamic inlet Pressure

Materials of Construction Electroless Nickel Plated Hard Brass Air Cap

Part Number: SP-100-590-K (Cap & Retaining Ring).

590HV

HVLP



#590HV Air Cap:

Type: **HVLP** External Mix Used on **Gun Type:**

Compact Pressure Hand Gun Advance Pressure Hand Gun Cobra 1 Automatic Gun Cobra 2 Automatic Gun

Fluid **Nozzle** Size:

1.0mm

0.7mm

0.5mm

Compact Fluid Needle

Advance-HD Cobra 1 Fluid Needle Fluid

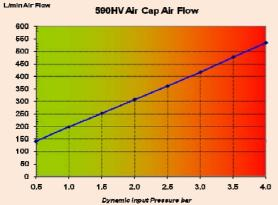
Needle

Cobra 2 Fluid Needle

MAKE REFERENCE TO **CHART ON PAGE 34**

Air Consumption Graph

(Measured using Advance-G with 1.0mm Fluid nozzle)



Typical Applications:

Wood, Metal, Adhesive, Plastic, Aerospace

Spray Pattern



Pattern Shape:

Straight Side/Round End

Design Target Distance: 150mm (6")

Approximate Fan Size:

120mm long x 30mm wide @ 80 ml/min 16 sec Din 4

@ 2bar inlet pressure

150mm long x40mm wide @ 140ml/min 16 sec Din4

@ 3 bar inlet pressure

Typical Fluid Flow Specification:

Very small scale application Air Cap.

0 - 150 ml/min

Viscosity Range Sprayed:

14 to 18 sec Din4

Material Supply: Pressure Feed

Original design Cosmetic containers. Straight side/round end pattern, automatic

machines, Very low viscosity, high sparkle metallics

Materials of Construction Electroless Nickel Plated Hard Brass Air Cap

Part Number: SP-100-590HV-K (Cap & Retaining Ring).

Notes:

specification:

Designed as an HVLP air cap but normally to be used >0.7bar (10psi) air cap pressure for normal applications. 0.9bar dynamic inlet Pressure = 10psi

591+



#591 Air Cap:

Type:

Compliant/Trans-Tech **External Mix**

Used on **Gun Type:**

Compact Pressure Hand Gun Advance Pressure Hand Gun Cobra 1 Automatic Gun Cobra 2 Automatic Gun

Fluid **Nozzle** Size:

1.0mm

0.7mm 0.5mm Compact Fluid Needle

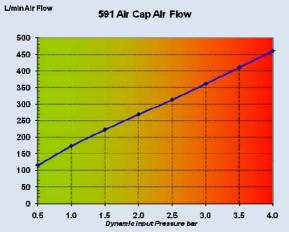
Advance-HD Cobra 1 Fluid Needle Fluid Needle

Cobra 2 Fluid Needle

MAKE REFERENCE TO **CHART ON PAGE 34**

Air Consumption Graph

(Measured using Compact-G with 0.7mm Fluid nozzle)



Typical Applications:

Wood, Metal, Adhesive, Plastic, Aerospace

Spray Pattern



Pattern Shape:

Straight Side/Round End

Design Target Distance: 100mm (4")

Approximate Fan Size: 200mm long x 50mm wide @ 100 ml/min 20 sec Din 4

Typical Fluid Flow Specification:

Small scale application Air Cap. 0 - 150 ml/min

Viscosity Range Sprayed:

15 to 20 sec Din4

Material Supply: Pressure Feed

Original design Cosmetic containers. Straight side/round end pattern, automatic machines, 1.5bar dynamic inlet Pressure specification:

Materials of Construction Electroless Nickel Plated Hard Brass Air Cap

Part Number: SP-100-590-K (Cap & Retaining Ring).

Notes:

Original 591 Air Cap launched in March 2007. Fan stability improved and relaunched in April 2008 as 591+. All part numbers and references remain the same as the original 591.

COMPACT, ADVANCE-HD, COBRA 1 & COBRA 2 FLUID NEEDLES & NOZZLES

THE COMPACT AND ADVANCE-HD SPRAY GUNS UTILISE COMMON AIR CAPS AND FLUID NOZZLES. HOWEVER THE FLUID NEEDLES ARE INDIVIDUAL TO EACH SPECIFIC GUN BODY DESIGN.

USE THE FOLLOWING TABLE TO DOUBLE CHECK THAT PART NUMBERS FOR THESE COMPONENTS ARE CORRECT.

Air Cap Part Number	Used over Fluid Nozzles:	Hole Size:	Compact Fluid Needle	Advance-HD Fluid Needle	Cobra 1 Fluid Needle	Cobra 2 Fluid Needle
SP-100-590 SP-100-591	SP-259S-05 SP-259S-07 SP-259S-10	0.5mm 0.7mm 1.0mm	SP-300S-05 SP-300S-07 SP-300S-10	ADV-310-05 ADV-310-07 ADV-310-10	SPA-310-05 SPA-310-07 SPA-310-10	SPA-320-05 SPA-320-07 SPA-320-10
SP-100-430 SP-100-443 SP-100-497	SP-200S-085	0.85mm	SP-300S-085 SP-300P-10*	ADV-310-085 ADV-310P-10*	SPA-310-85 SPA-310P-10*	SPA-320-85 SPA-320P-10*
SP-100-505 SP-100-500 SP-100-510	SP-200S-10	1.0mm	SP-300S-10 SP-300P-10*	ADV-310-10 ADV-310P-10*	SPA-310-10 SPA-310P-10*	SPA-320-10 SPA-320P-10*
SP-100-522 SP-100-523	SP-200S-11	1.1mm	SP-300S-11 SP-300P-12*	Not Available ADV-310P-12*	Not Available Not Available	Not Available Not Available
SP-100-513	SP-200S-12	1.2mm	SP-300S-12 SP-300P-12*	ADV-310-12 ADV-310P-12*	SPA-310-12 Not Available	SPA-320-12 Not Available
	SP-200S-13	1.3mm	SP-300S-13 SP-300P-14*	Not Available ADV-310P-14*	Not Available SPA-310P-14*	Not Available SPA_320P-14*
	SP-200S-14	1.4mm	SP-300S-14 SP-300P-14*	ADV-310-14 ADV-310P-14*	SPA-310-14 SPA-310P-14*	SPA-320-14 SPA_320P-14*
	SP-200N-14 SP-200S-16	1.4mm 1.6mm	SP-300N-14 SP-300S-16	ADV-310N-14 ADV-310-16	Not Available SPA-310-16	Not Available SPA-320-16
	SP-200S-18 SP-200N-18	1.8mm 1.8mm	SP-300S-18 SP-300N-18	ADV-310-18 ADV-310N-18	SPA-310-18 Not Available	SPA-320-18 Not Available
	SP-200S-20	2.0mm	SP-300S-20	ADV-310-20	Not Available	Not Available
	SP-200S-22 SP-200N-22	2.2mm 2.2mm	SP-300S-22 SP-300N-22	ADV-310-22 ADV-310N-22	SPA-310-22 Not Available	SPA-320-22 Not Available
SP-100-470 SP-100-462	SP-247S-22 SP-247N-22 SP-247C-22	2.2mm 2.2mm 2.2mm	SP-300S-22 SP-300N-22 SP-300C-22	ADV-310-22 ADV-310N-22 ADV-310C-22	Not Available Not Available Not Available	Not Available Not Available Not Available
	SP-247S-28 SP-247N-28 SP-247C-28	2.8mm 2.8mm 2.8mm	SP-300S-28 SP-300N-28 SP-300C-28	ADV-310-28 ADV-310N-28 ADV-310C-28	Not Available Not Available Not Available	Not Available Not Available Not Available

Notes:

S designation denotes High Grade Stainless Steel profile

P designation denotes Delrin profile

N designation denotes Nitralloy profile

C designation denotes Tungsten carbide (Carballoy) profile

^{*1.0}mm Plastic Tip Needle is suitable for 0.85 & 1.0 fluid nozzles

^{1.2}mm Plastic Tip Needle is suitable for 1.1 & 1.2 fluid nozzles

^{1.4}mm Plastic Tip Needle is suitable for 1.3 & 1.4 fluid nozzles



Used on **Gun Type:** FLG Pressure Feed Spray Gun

Type: Compliant/Trans-Tech **External Mix**

Used over Fluid Nozzles:		Pressure Fluid Needle
SGK-0012-14	1.4mm	SGK-0402-14

Air Consumption Graph

(measured using FLG-P gun with 1.4mm fluid nozzle)



Spray Pattern



Pattern Shape: Long Ellipse

Design Target Distance: 200mm (8")

Approximate Fan Size: 265mm long x 60mm wide @ 260 ml/min using 25 sed Din4 @ 200mm (8") Target Distance

Typical Applications:

Wood, General Industrial, Lubricants, Adhesive, Decorative, Release Agent

Typical Fluid Flow Specification:

Small to Medium scale application Air Cap. 50-300 ml/min

Viscosity Range Sprayed:

15 to 35 sec Din 4 **Material Supply:** Pressure Feed

Electroless Nickel Plated Brass Air Cap

Original design General Purpose application Air Cap 2 bar nominal handle inlet pressure specification: **Materials of Construction:**

Part Number: FLG-0001-622 Air Cap (only).

Notes:

FLG-5 Guns fitted with #5 Air Cap require different internal Air Baffle to guns fitted with #622 Air Cap



#C1 Air Cap:

Type: Conventional External Mix

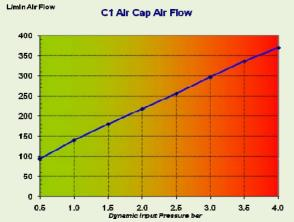
Used on Gun Type:

JGA-HD & GFG-HD Suction, Pressure & Gravity Feed Spray Guns

Used over Fluid Nozzles:	GFG-HD Fluid Needle	JGA-HD Suction Fluid Needle	JGA-HD Pressure Fluid Needle
PROC-230-085* PROC-230-10* PROC-230-12* PROC-230-14* PROC-220-14 PROC-220-16 PROC-220-18	Not Available Not Available Not Available Not Available GFGPRO-320 GFGPRO-320 GFGPRO-320	Not Available Not Available Not Available Not Available JGAPRO-330 JGAPRO-330	PRO-305-085-10* PRO-305-085-10* PRO-305-12-14* PRO-305-12-14* JGAPRO-330 JGAPRO-330 JGAPRO-330

Air Consumption Graph

(measured using JGA-HD gun with 1.4mm fluid nozzle)



Spray Pattern



Pattern Shape: Long Ellipse

Design Target Distance: 200mm (8")

Approximate Fan Size: 270mm long x 65mm wide @ 220 cc/min using 25 sec Din4 @ 200mm (8") Target Distance

Typical Applications:

Wood, General Industrial, Metal, Adhesive, Plastic, Aerospace, Leather, Military, Decorative, Construction, Light Marine

Typical Fluid Flow Specification:

Small to Medium scale application Air Cap. 150-250 ml/min

Viscosity Range Sprayed:

15 to 30 sec Din4

Material Supply:

Suction, Gravity or Pressure Feed

Original design

High Quality metallic Topcoats, Suction/Gravity application

specification: 2.5 to 3.0 bar nominal handle inlet pressure

Materials of Construction Electroless Nickel Plated Brass Air Cap

Part Number: PROC-120-C1-K Air Cap & Retaining Ring

Notes:

*Originally designed for pressure feed applications

C2



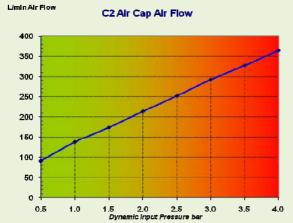
#C2 Air Cap:

Type: Conventional External Mix **Used on** JGA-HD & GFG-HD Suction, Pressure & Gravity **Gun Type:** Feed Spray Guns

GFG-HD Fluid Needle	JGA-HD Suction Fluid Needle	JGA-HD Pressure Fluid Needle
	Not Available	PRO-305-085-10* PRO-305-085-10*
	Not Available	PRO-305-10-10-10-10-10-10-10-10-10-10-10-10-10-
	Not Available	PRO-305-12-14* JGAPRO-330
	JGAPRO-330 JGAPRO-330	JGAPRO-330 JGAPRO-330
GFGPRO-320	JGAPRO-330	JGAPRO-330
	Fluid Needle Not Available Not Available Not Available Not Available GFGPRO-320 GFGPRO-320	Fluid Needle Suction Fluid Needle Not Available Not Available Not Available Not Available Not Available Not Available OFGPRO-320 OFGPRO-320 JGAPRO-330

Air Consumption Graph

(measured using JGA-HD gun with 1.8mm fluid nozzle)



Typical Applications:

Wood, General Industrial, Metal, Ceramic, Vitreous Enamel, Lubricants, Adhesive, Plastic, Aerospace, Leather, Military, Decorative, Construction, Light Marine, Release Agent, Wax

Spray Pattern



Pattern Shape:

Short Ellipse

Design Target Distance: 200mm (8")

Approximate Fan Size: 250mm long x 70mm wide @ 220 cc/min using 25 sec Din4 @ 200mm (8") Target Distance

Typical Fluid Flow Specification:

Small to Medium scale application Air Cap. 100-350 ml/min

Viscosity Range Sprayed:

15 to 30 sec Din4

Material Supply:

Suction, Gravity or Pressure Feed

Original design General Purpose Top coat and Primer Applications

specification: 2.5 – 4.0 bar nominal handle inlet pressure

Materials of Construction Electroless Nickel Plated Brass Air Cap

Part Number: PROC-120-C2-K Air Cap & Retaining Ring

Notes:

*Originally designed for pressure feed applications



#C3 Air Cap:

Type: Conventional External Mix

Used on Gun Type:

JGA-HD Pressure Feed Spray Guns

Used over	JGA-HI
Fluid	Pressu
Nozzles:	Needle

PROC-230-085*	PRO-305-0
PROC-230-10*	PRO-305-0
PROC-230-12*	PRO-305-
PROC-230-14*	PRO-305-
PROC-220-14	JGAPRO-3
PROC-220-16	JGAPRO-3
PROC-220-18	JGAPRO-3

re Fluid

085-10* 085-10* 12-14* 12-14* 330 330 330

Air Consumption Graph

(measured using JGA-HD gun with 1.4mm fluid nozzle)



Spray Pattern

Pattern Shape: Straight Side/Tapered Ends **Design Target Distance:**

250mm (10") Approximate Fan Size: 360mm long x 70mm wide @

400 ml/min using 25 sed Din4 @ 200mm (8") Target Distance

290mm long x 65mm wide @ 240 ml/min using 25 sec Din4 @ 200mm (8") Target Distance

Typical Applications:

Wood, General Industrial, Metal, Ceramic, Vitreous Enamel, Lubricants, Adhesive, Plastic, Aerospace, Military, Decorative, Construction, Light Marine, Release Agent, Wax

Typical Fluid Flow Specification:

Medium to Large scale application Air Cap. 250-600 ml/min

Viscosity Range Sprayed:

15 to 40 sec Din4 **Material Supply:** Pressure Feed

Original design Solventbased coatings

2.5 – 4.0 bar nominal air inlet pressure specification:

Materials of Construction Electroless Nickel Plated Brass Air Cap

Part Number: PROC-120-C3-K Air Cap and retaining ring

Notes:

*Originally designed for pressure feed applications

E22



Used on Gun Type:

Scorpion Needle-less Automatic Gun
GUN NOW DISCONTINUED MODEL

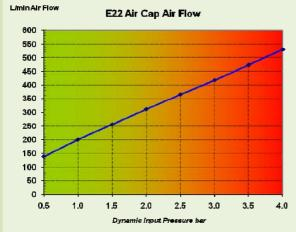
Used over Fluid Nozzles:	Hole Size:	Construction Material	Fluid Needle
SPA-255-14	1.6mm	Nickel Plated Hard Stainless	Not Required
SPA-255-16		Nickel Plated Hard Stainless	Not Required
SPA-255-18		Nickel Plated Hard Stainless	Not Required

#E22 Air Cap:

Type: Conventional External Mix

Air Consumption Graph

(measured using Scorpion gun with 1.6mm fluid nozzle)



Typical Applications:

Ceramic, Vitreous Enamel, solvent free coatings, lubricants and release agents

Spray Pattern



Pattern Shape:

Straight Side/Round End

Design Target Distance: 305mm (12")

Approximate Fan Size: 270mm long x 40mm wide @ 220 ml/min using 1.6 kg/Lt Ceramic Glaze @ 200mm (8") Target Distance

410mm long x 60mm wide @ 220 ml/min using 1.6 kg/Lt Ceramic Glaze @ 305mm (12") Target Distance

Typical Fluid Flow Specification:

Medium scale application Air Cap. 50-300 ml/min

Viscosity Range Sprayed:

1.5 - 2.0 kg/L glaze

Material Supply: Pressure Feed

Original design specification:

Ceramic & Vitreous Enamel, Tiles and Tableware

Materials of Construction

Electroless Nickel Plated Brass Air Cap and Retaining Ring,

Viton fluid seal.

Part Number: SPA-100-E22 (Air Cap only)



#E31 Air Cap: Type: Trans-Tech **External Mix**

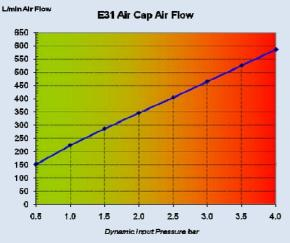
Used on **Gun Type:**

Viper Automatic Gun

Hole Size:	Fluid Nozzle:	Nozzle Notes:	Fluid Needle Used:	Needle Notes:
1.2mm	SPA-250H-12	SS Profile	SPA-350-DE	PU Profile
1.2mm	SPA-250-12	Hard SS Profile	SPA-351-DEH	SS Profile
1.4mm	SPA-250H-14	SS Profile	SPA-351-DE	Hard SS Profile
1.4mm	SPA-250-14	Hard SS Profile	*See note below	
1.6mm	SPA-250H-16	SS Profile		
1.6mm	SPA-250-16	Hard SS Profile		
1.8mm	SPA-250H-18	SS Profile		
1.8mm	SPA-250-18	Hard SS Profile		
2.0mm	SPA-250H-20	SS Profile		
2.0mm	SPA-250-20	Hard SS Profile		

Air Consumption Graph


(measured using Viper gun with 1.4mm fluid nozzle)



Typical Applications:

Ceramic, Vitreous Enamel, solvent free coatings, lubricants and release agents

Spray Pattern



Pattern Shape:

Straight Side/Round End

Design Target Distance:

305mm (12")

Approximate Fan Size: 265mm long x 45mm wide @ 160 ml/min using 1.6 kg/Lt

Ceramic Glaze @ 200mm (8") Target Distance

400mm long x 70mm wide @ 160 ml/min using 1.6 kg/Lt Ceramic Glaze @ 305mm (12") Target Distance

Typical Fluid Flow Specification:

Small to Medium scale application Air Cap.

100 - 300 ml/min

Viscosity Range Sprayed:

1.5 - 2.0 kg/L glaze

Material Supply: Pressure Feed

Original design specification:

Ceramic & Vitreous Enamel, Tableware and Giftware

Materials of Construction

Electroless Nickel Plated Brass Air Cap and Retaining Ring,

Polyurethane seal.

Part Number: SPA-100-E31 (Air Cap only).

Notes:

*The DE Needle Profile is suitable for all nozzle diameters shown



Used on

Gun Type:

Viper Automatic Gun

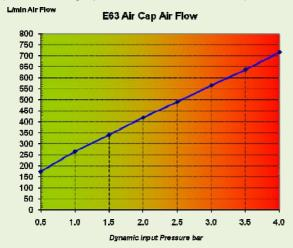
Hole Size:	Fluid Nozzle:	Nozzle Notes:	Fluid Needle Used:	Needle Notes:
	SPA-250H-18 SPA-250-18	SS Profile Hard SS Profile	SPA-350-DE SPA-351-DEH SPA-351-DE	
	SPA-250H-20 SPA-250-20	SS Profile Hard SS Profile	SPA-351-DEH	PU Profile SS Profile Hard SS Profile

#E63 Air Cap:

Type: Conventional **External Mix**

Air Consumption Graph

(measured using Viper Gun and 1.8mm fluid nozzle)



Typical Applications:

Ceramic, Vitreous Enamel, solvent free coatings, lubricants and release agents

Spray Pattern



Pattern Shape:

Straight Side/Round End

Design Target Distance: 305mm (12")

Approximate Fan Size:

240mm long x 40mm wide @ 1000 ml/min using 2.0 kg/Lt Ceramic Glaze @ 200mm (8") Target Distance

360mm long x 70mm wide @ 1000 ml/min using 2.0 kg/Lt Ceramic Glaze @ 305mm (12") Target Distance

Typical Fluid Flow Specification:

Medium scale application Air Cap.

300 - 900 ml/min

Viscosity Range Sprayed:

1.5 - 2.0 Kg/L

Material Supply: Pressure Feed

Original design specification:

Ceramic & Vitreous Enamel, Tableware

Materials of Construction

Electroless Nickel Plated Brass Air Cap and Retaining Ring,

Polyurethane Seal

Part Numbers: SPA-100-E63 (Air Cap only).



Used on Gun Type:

Viper Automatic Gun

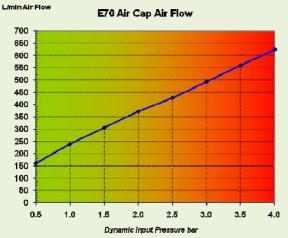
		_
#E70	Δir	Can.

Type:Conventional
External Mix

Hole Size:	Fluid Nozzle:	Nozzle Notes:	Fluid Needle Used:	Needle Notes:
	SPA-250-22	Hard SS Profile	SPA-351-22	Hard SS Profile
	SPA-254-22	Carbide Profile	SPA-352-K	Carbide Profile
	SPA-250-28B	Hard SS Profile	SPA-351-28B	Hard SS Profile
	SPA-254-28	Carbide Profile	SPA-352-K	Carbide Profile

Air Consumption Graph

(measured using Viper gun with 2.8mm fluid nozzle)



Spray Pattern

Pattern Shape:

Straight Side/Round End

Design Target Distance: 305mm (12")

Approximate Fan Size:

400mm long x 70mm wide @ 1500 ml/min using 2.0 kg/Lt Ceramic Glaze @ 200mm (8") Target Distance

600mm long x 105mm wide @ 1500 ml/min using 2.0 kg/Lt Ceramic Glaze @ 305mm (12") Target Distance

Typical Applications:

Ceramic, Vitreous Enamel, solvent free coatings, lubricants and release agents

Typical Fluid Flow Specification:

Medium to large scale application Air Cap. 500 – 1800 ml/min

Vices it is Demand Comm

Viscosity Range Sprayed: 1.5 – 2.0 Kg/Lt

Material Supply: Pressure Feed

Original design specification:

Ceramic & Vitreous Enamel, Sanitaryware

Materials of Construction

Electroless Nickel Plated Brass Air Cap and Retaining Ring,

Polyurethane seal.

Part Numbers: SPA-100-E70 (Air Cap only)



Used on Gun Type:

GTI-HD Suction, Gravity & Pressure Hand Guns



#H1 Air Cap

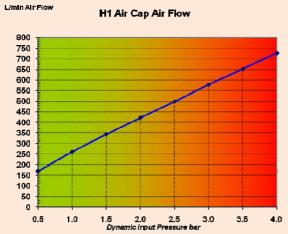
Type:

High Volume Low Pressure. External Mix

Used over	GTI-HD	GTI-HD	GTI-HD
Fluid	Suction	Gravity	Pressure
Nozzles:	Fluid Needle	Fluid Needle	Fluid Needle
PRO-205-085* PRO-205-10* PRO-205-12* PRO-205-14* PRO-200-12 PRO-200-13 PRO-200-14 PRO-200-16 PRO-200-18 PRO-200-20	Not Available PRO-315 PRO-315 PRO-315	Not Available Not Available Not Available Not Available PRO-300 PRO-300 PRO-300 Not Available Not Available Not Available	PRO-305-085-10 PRO-305-085-10 PRO-305-12-14 PRO-305-12-14 Not Available Not Available Not Available PRO-315 PRO-315

Air Consumption Graph

(Measured using GTI-HD-G with 1.3mm Fluid nozzle)



Typical Applications:

Wood, General Industrial, Metal, Plastic, Aerospace, Leather, Military, Decorative, Construction, Light Marine

Original design specification:

Materials of Construction

Typical Fluid Flow Specification: Small to Medium scale application Air Cap. 160 – 200 ml/min

Viscosity Range Sprayed:

15 to 25 sec Din 4

Fluid Supply: Suction, Gravity & Pressure Feed

Solventbased & Waterbased coatings. Long Elliptical pattern, Small to medium production. 2bar dynamic inlet Pressure

Electroless Nickel Plated Brass Air Cap and Retaining Ring

Part Number: PRO-100-H1-K (Cap & Retaining Ring).

Notes:

*Internal profile originally designed for Pressure Feed Applications



Pattern Shape: Long Ellipse

Design Target Distance: 200mm (8")

Approximate Fan Size:

315mm long x 70mm wide @ 200 ml/min 25 sec Din 4



#HS1 Air Cap:

Type: High Volume Low Pressure External Mix

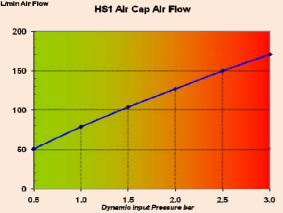
Used on Gun SRI-HD Gravity Hand Gun Type:

Used over Fluid	SRI-HD Fluid Needle
Nozzles:	

SRIPRO-200-08-K	SRIPRO-300-08-10-K
SRIPRO-200-10-K	SRIPRO-300-08-10-K
SRIPRO-200-12-K	SRIPRO-300-12-14-K
SRIPRO-200-14-K	SRIPRO-300-12-14-K

Air Consumption Graph

(measured using SRI-HD gun with 1.4mm fluid nozzle)



Wood, General Industrial, Metal, Lubricants, Adhesive, Plastic, Aerospace, Leather, Military, Decorative, Construction, Light Marine

Typical Applications:

15 to 30 sec Din 4

Small components, repair & highlighting

Original design 2.0 bar (=0.7 bar/10psi) nominal handle inlet pressure specification:

Materials of Construction Electroless Nickel Plated Brass Air Cap and Retaining Ring,

Part Number: SRIPRO-100-HS1-K Air Cap and Retaining Ring

Notes:

Spray Pattern



Pattern Shape: Long Ellipse

Design Target Distance: 200mm (8")

Approximate Fan Size: 210mm long x 50mm wide @ 95 ml/min using 20 sec Din 4 @ 200mm (8") Target Distance

115mm long x 25mm wide @ 95 ml/min using 20 sec Din 4 @ 100mm (4") Target Distance

Typical Fluid Flow Specification: Small scale application Air Cap.

0-190 ml/min **Viscosity Range Sprayed:**

Material Supply: Gravity Feed

P1



#P1 Air Cap:

Type:

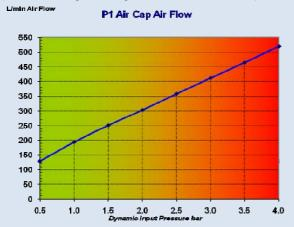
Compliant/Trans-Tech External Mix **Used on Gun** PRI-HD Gravity Hand Gun **Type:**

Used over PRI-HD Fluid Fluid Nozzles: Needle

PRIPRO-210-14 PRIPRO-310-K PRIPRO-210-16 PRIPRO-310-K PRIPRO-210-18 PRIPRO-310-K PRIPRO-210-20 PRIPRO-310-K PRIPRO-210-25 PRIPRO-310-K

Air Consumption Graph

(measured using PRI-HD gun with 1.8mm fluid nozzle)



Typical Applications:

Wood, General Industrial, Metal, Ceramic, Vitreous Enamel, Lubricants, Adhesive, Plastic, Aerospace, Military, Decorative, Construction, Light Marine, Release Agent

Spray Pattern



Pattern Shape: Long Ellipse

Design Target Distance: 200mm (8")

Approximate Fan Size: 270mm long x 60mm wide @ 185 cc/min using 25 sec Din 4 @ 200mm (8") Target Distance

Typical Fluid Flow Specification:

Small to Medium scale application Air Cap. 100-350 ml/min

Viscosity Range Sprayed:

20 to 40 sec Din4 **Material Supply:** Gravity Feed

Original design Heavy bodied coatings & primers

specification: 2.0 to 3.0 bar bar nominal handle inlet pressure

Materials of Construction Electroless Nickel Plated Brass Air Cap and Retaining Ring,

Part Number: PRIPRO-100-P1-K Air Cap and Retaining Ring

Type: Used over Fluid Nozzles:

Used on Gun SRI-HD Gravity Hand Gun **Type:**

SRI-HD Fluid Needle

SRIPRO-300-12-14-K



#D	21	Λir	Cap:
#1	. O I	AII	Cab.

Type:

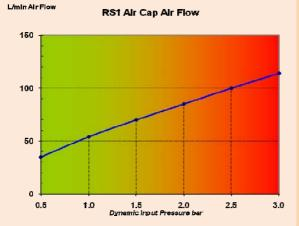
High Volume Low Pressure External Mix

Nozzles:	
SRIPRO-200-08-K SRIPRO-200-10-K	SRIPRO-300-08-10-K SRIPRO-300-08-10-K
J	SRIPRO-300-12-14-K

SRIPRO-200-14-K

Air Consumption Graph

(measured using SRI-HD gun with 1.4mm fluid nozzle)



Typical Applications:

Wood, General Industrial, Metal, Lubricants, Adhesive, Plastic, Aerospace, Leather, Military, Decorative, Construction, Light Marine

Spray Pattern



Pattern Shape: Round

Design Target Distance: 200mm (8")

Approximate Fan Size: 40mm diameter @ 70 ml/min using 20 sec Din 4 @ 200mm (8") Target Distance

30mm diameter @ 70 ml/min using 20 sec Din 4 @ 100mm (4") Target Distance

Typical Fluid Flow Specification:

Very small scale application Air Cap. 0-100 ml/min

Viscosity Range Sprayed:

15 to 25 sec Din 4

Material Supply: Gravity Feed

Original design specification:

Very precise touch-up & repair

1.0 to 2.0 bar bar dynamic inlet pressure

Materials of Construction

Electroless Nickel Plated Brass Air Cap

Part Number: SRIPRO-100-RS1-K Air Cap & retaining ring



#T1 Air Cap:

Type:

Trans-Tech Compliant External Mix

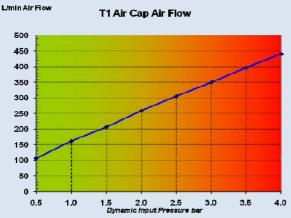
Used on Gun Type:

GTI-HD Suction, Gravity & Pressure Hand Guns

Used over	GTI-HD	GTI-HD	GTI-HD
Fluid	Suction	Gravity	Pressure
Nozzles:	Fluid Needle	Fluid Needle	Fluid Needle
PRO-205-085*		Not Available	PRO-305-085-10
PRO-205-10*	Not Available	Not Available	PRO-305-085-10
PRO-205-12*	Not Available	Not Available	PRO-305-12-14
PRO-205-14*	Not Available	Not Available	PRO-305-12-14
PRO-200-12	Not Available	PRO-300	Not Available
PRO-200-13	Not Available	PRO-300	Not Available
PRO-200-14 PRO-200-16	Not Available PRO-315	PRO-300 Not Available	Not Available PRO-315
PRO-200-18	PRO-315	Not Available	PRO-315
PRO-200-20	PRO-315	Not Available	PRO-315
5 = 50 = 6			

Air Consumption Graph

(measured using GTI-HD-G gun with 1.3mm fluid nozzle)



Spray Pattern



Pattern Shape:

Long Ellipse

Design Target Distance: 200mm (8")

Approximate Fan Size:

300mm long x 70mm wide @ 200cc/min 25sec Din 4

Typical Applications:

Wood, General Industrial, Metal, Plastic, Aerospace, Leather, Military, Decorative, Construction, Light Marine

Original design specification:

Materials of Construction

Typical Fluid Flow Specification:

Small to Medium scale application Air Cap. 150 – 200 ml/min

Viscosity Range Sprayed:

15 to 30 sec Din 4

Fluid Supply: Suction, Gravity & Pressure Feed

Solventbased & Waterbased coatings. Long Elliptical pattern, Small to medium production 2bar dynamic inlet Pressure

Electroless Nickel Plated Brass Air Cap and Retaining Ring

Part Number: PRO-100-T1-K (Cap & Retaining Ring).

Notes:

*Internal profile originally designed for Pressure Feed Applications



#T2 Air Cap:

Type:

Trans-Tech Compliant External Mix

Used on Gun GTI-HD Suction, Gravity & Pressure Hand Guns **Type:**

Used over Fluid Nozzles:	GTI-HD Suction Fluid Needle	GTI-HD Gravity Fluid Needle	GTI-HD Pressure Fluid Needle
PRO-205-085* PRO-205-10* PRO-205-12* PRO-205-14* PRO-200-12 PRO-200-13 PRO-200-14 PRO-200-16	Not Available Not Available Not Available Not Available Not Available Not Available PRO-315	Not Available Not Available Not Available Not Available PRO-300 PRO-300 PRO-300 Not Available	PRO-305-085-10 PRO-305-085-10 PRO-305-12-14 PRO-305-12-14 Not Available Not Available Not Available PRO-315
PRO-200-18 PRO-200-20	PRO-315 PRO-315	Not Available Not Available	PRO-315 PRO-315

Air Consumption Graph

(measured using GTI-HD-G gun with 1.3mm fluid nozzle)

L/min Air Flow T2 Air Cap Air Flow 600 660 500 460 400 350 250 200 150 100 50 3.5 2.0 nic !nost : 2.5

Spray Pattern

Pattern Shape: Long Ellipse

Design Target Distance: 200mm (8")

Approximate Fan Size: 290mm long x 60mm wide @ 200 ml/min 25 sec Din 4

Typical Applications:

Wood, General Industrial, Metal, Plastic, Aerospace, Leather, Military, Decorative, Construction, Light Marine

Materials of Construction

Typical Fluid Flow Specification:

Small to Medium scale application Air Cap. 150 – 200 ml/min

Viscosity Range Sprayed:

15 to 30 sec Din 4

Fluid Supply: Suction, Gravity & Pressure Feed

Original design specification:

Solventbased & Waterbased coatings. Long Elliptical pattern, Small to medium production 2bar dynamic inlet Pressure

Electroless Nickel Plated Brass Air Cap and Retaining Ring

Part Number: PRO-100-T2-K (Cap & Retaining Ring).

Notes:

*Internal profile originally designed for Pressure Feed Applications



Used on Gun Type:

GTI-HD Pressure Hand Guns

Used over Fluid Nozzles: GTI-HD Pressure Fluid Needle

PRO-205-085 PRO-305-085-10 PRO-205-10 PRO-305-085-10 PRO-205-12 PRO-305-12-14 PRO-205-14 PRO-305-12-14 PRO-200-16* PRO-315 PRO-200-18* PRO-315 PRO-200-20* PRO-315

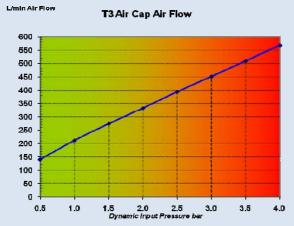
#T3 Air Cap:

Type:

Trans-Tech Compliant External Mix

Air Consumption Graph

(measured using GTI-HD-P gun with 1.4mm fluid nozzle)



Spray Pattern



Pattern Shape: Short Ellipse

Design Target Distance: 200mm (8")

Approximate Fan Size: 300mm long x 80mm wide @ 280 ml/min 20 sec Din 4

Typical Applications:

Wood, General Industrial, Metal, Ceramic, Vitreous Enamel, Lubricants, Adhesive, Plastic, Aerospace, Military, Decorative, Construction, Light Marine, Release Agent

Typical Fluid Flow Specification:

Small to Medium scale application Air Cap. 200 – 300 ml/min

Viscosity Range Sprayed:

15 to 30 sec Din 4

Fluid Supply: Pressure Feed

Original design specification:

Materials of Construction

Solventbased & Waterbased coatings. Long Elliptical pattern, Small to medium production 2 to 3 bar dynamic inlet Pressure

Electroless Nickel Plated Brass Air Cap and Retaining Ring

Part Number: PRO-100-T3-K (Cap & Retaining Ring).

Notes:

*Internal profile originally designed for Suction/Gravity Feed Applications

G. TRANS-TECH DATE OF THE PROPERTY OF THE PROP

Type:

Trans-Tech Compliant External Mix

Used on Gun Type:

GTI-HD Suction, Gravity & Pressure Hand Guns

Used over	
Fluid	
Nozzles:	

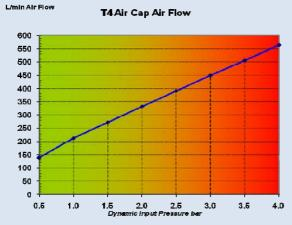
GTI-HD Pressure Fluid Needle

PRO-205-085	PRO-305-085-10
PRO-205-10	PRO-305-085-10
PRO-205-12	PRO-305-12-14
PRO-205-14	PRO-305-12-14
PRO-200-16*	PRO-315
PRO-200-18*	PRO-315
PRO-200-20*	PRO-315

Air Consumption Graph

#T4 Air Cap:

(measured using GTI-HD-P gun with 1.4mm fluid nozzle)



Spray Pattern

Pattern Shape:

Straight sides/tapered ends

Design Target Distance: 250mm (10")

Approximate Fan Size: 380mm long x 80mm wide @ 320 ml/min 20 sec Din 4

Typical Applications:

Wood, General Industrial, Metal, Ceramic, Vitreous Enamel, Lubricants, Adhesive, Plastic, Aerospace, Military, Decorative, Construction, Light Marine, Release Agent,

Typical Fluid Flow Specification:

Small to Medium scale application Air Cap. 250 – 400 ml/min

Viscosity Range Sprayed:

15 to 35 sec Din 4

Fluid Supply: Pressure Feed

Original design specification:

Solventbased & Waterbased coatings. Small to medium

production. 2 to 4 bar dynamic inlet Pressure

Materials of Construction Electroles

Electroless Nickel Plated Brass Air Cap and Retaining Ring

Part Number: PRO-100-T4-K (Cap & Retaining Ring).

Notes:

*Internal profile originally designed for Suction/Gravity Feed Applications

TS1



Used on Gun SRI-HD Gravity Hand Gun **Type:**

Used over Fluid SRI-HD Fluid Needle Nozzles:

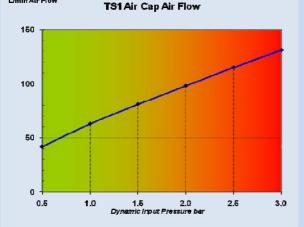
SRIPRO-200-08-K	SRIPRO-300-08-10-K
SRIPRO-200-10-K	SRIPRO-300-08-10-K
SRIPRO-200-12-K	SRIPRO-300-12-14-K
SRIPRO-200-14-K	SRIPRO-300-12-14-K

#TS1 Air Cap:

Type: Compliant/Trans-Tech External Mix

Air Consumption Graph

(measured using SRI-HD gun with 1.4mm fluid nozzle)



Typical Applications:

Wood, General Industrial, Metal, Lubricants, Adhesive, Plastic, Aerospace, Leather, Military, Decorative, Construction, Light Marine

Spray Pattern



Pattern Shape: Straight sides/Tapered Ends

Design Target Distance: 200mm (8")

Approximate Fan Size: 205mm long x 45mm wide @ 100 ml/min using 20 sec Din 4 @ 200mm (8") Target Distance

130mm long x 30mm wide @ 100 ml/min using 20 sec Din 4 @ 100mm (4") Target Distance

Typical Fluid Flow Specification:

Small scale application Air Cap. 0-200 ml/min

Viscosity Range Sprayed:

15 to 30 sec Din 4

Material Supply: Gravity Feed

Original design Small components, repair & highlighting specification: 2.0 to 3.0 bar bar nominal handle inlet pressure

Materials of Construction Electroless Nickel Plated Brass Air Cap

Part Number: SRIPRO-100-TS1-K Air Cap and retaining ring

F. Spray Pattern Faults and Troubleshooting







Split Spray Pattern A C E H J



Burst Pattern F K



L M



Centre Heavy B D F I K



Centre Heavy F G



ne end heav L M

- A. Horn Air Pressure too high
- B. Horn air Pressure too low
- C. Air Input Pressure to gun too high
- D. Air Input Pressure to gun too low
- E. Fluid flow too low
- F. Fluid flow too high
- G. Fluid flow too high for Fluid Nozzle size used
- H. Fluid Viscosity too low for air Pressure used
- I. Fluid Viscosity too high
- J. Wrong Air Cap selected lower fluid flow version required
- K. Wrong Air Cap Selected Higher fluid flow version required
- L. Hole in Air Cap partially blocked or damaged
- M. Fluid Nozzle hole or front face partially blocked or damaged

Decrease using control knob

Increase using control knob or regulator Pressure

Decrease regulator Pressure

Increase

Increase fluid flow – larger Nozzle or increase Pressure

Decrease fluid flow – smaller Nozzle decrease Pressure

Decrease fluid flow or increase Fluid Nozzle size

Increase viscosity or decrease air Pressure

Decrease viscosity or increase air Pressure

Select alternative Air Cap

Select alternative Air Cap

Clean or replace Air Cap

Clean or replace Fluid Nozzle

Ringwood Road, Bournemouth, BH11 9LH England Tel: +44(0) 1202 571111 E-mail: marketing-uk@finishingbrands.eu

Finishing Brands UK
Ltd

Ringwood Road, Bournemouth,
BH11 9LH England
Tel: +44(0) 1202 571111
E-mail: marketing-uk@finishingbrands.eu

Finishing Brands Germany GmbH
Justus-von-Liebig-Str. 31,
D-63128 Dietzenbach
Tel: +49 (0) 60 74 403-1
Fax: +49 (0) 60 74 403-281
E-mail: marketing-de@finishingbrands.eu

Surfaces et Finitions

163-171 Av. des Auréats, 26014 Valence cedex FRANCE

FRANCE Tel: +33 (0) 4 75 75 27 00 Fax: +33 (0) 4 75 75 27 59 E-mail: marketing-fr@finishingbrands.eu



www.finishingbrands.eu

Issue E12.7 Jul12